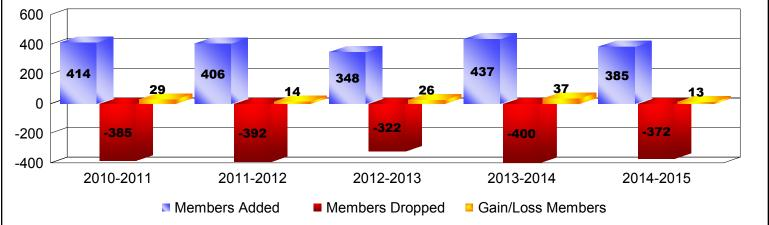
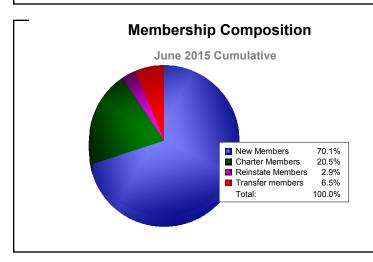
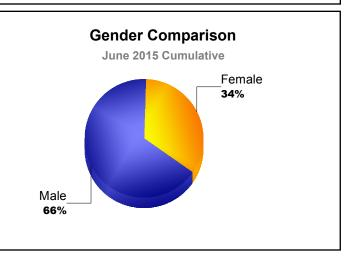
Year	New Clubs	Dropped Clubs	Gain/ Loss Clubs	New Members	Charter Members	Reinstate Members	Transfer Members	Total Member Added	Total Members Dropped	Gain/ Loss Members
2010-2011	4	-3	1	250	112	25	27	414	-385	29
2011-2012	3	-1	2	244	107	10	45	406	-392	14
2012-2013	1	0	1	241	65	17	25	348	-322	26
2013-2014	4	-2	2	290	97	18	32	437	-400	37
2014-2015	2	-2	0	270	79	11	25	385	-372	13
Average	3	-2	1	259	92	16	31	398	-374	24
3 2 1 0 -1 -2 -3	-3		3		2012.2	1	4 -2	2 2		
2010-2011			2011-2012 New Clubs		2012-2013 Dropped Clubs Ga		2013-2014		2014-2015	
600										







MBR0065